

Damage Claim Form

If your Mamava pod or VaRoom* arrives with any damaged or missing parts, we want to know! Complete this form and send it to service@mamava.com within 10 days of delivery to be eligible for repair or replacement. We'll do our best to respond within 24 hours of receiving your form.

Damage claim process

(1)	Identify the product you have in the following pages

- 2 Circle the damaged area(s) on the parts page.
- Provide a detailed explanation of the damage or missing parts, including all relevant part numbers. If you don't have the part number, please include the page number from the assembly instructions where the part is described.
- Take photos of any damage—including pallet, packaging, and parts.
- 5 Send photos and completed form to **service@mamava.com**.

Company/Organization Name		
Company Address		
Contact Name		
Contact Email Address	Contact Phone Number	
Date of Delivery	Serial Number**	

^{*}To report VaRoom damage, fill out page 1 of this form and send along with photos to service@mamava.com.

^{**}The pod serial number is on the door jamb. The VaRoom serial number is on the key tag (provided by Mamava) and begins with MLK followed by "-" and four numbers.



XL Pod Parts: Wall Panel + Roof

PART NUMBER	PART
10900	Door Closer
18040	Back Wall Tray
18280	Wall Panel, Front Left
18285	Wall Panel, Front Right
18290	Wall Panel, Back Left
18295	Wall Panel, Back Right
22450	Wall Panel, Back Center
18305	Door
18590	Roof Tray, Left
18595	Roof Tray, Right

PART NUMBER	PART
21180	Light Bar, Left
18600	Light Bar, Right
18610	Door Header
22440	Wire Covers
22515	Wall Cap, Back
18910	Graphics Cap, Upper
12320	Graphics Panel
19945	Roof Panel, Outer
19950	Roof Panel, Center
18410	Header Cover

Circle the damaged part(s).

Describe the damage.

XL Pod Parts: Bench, Seat + Shelf

PART NUMBER	PART
18310	Seat Base
18315	Shelf Base, Right
18465	Beauty Panel, Left
18465	Beauty Panel, Right
19910	Bench Top
18690	Shelf Base, Left
21745	Chassis, Left
21750	Chassis, Right
18810	Floor Frame, Side
18830	Floor Frame, Back
18930	Graphics Cap, Lower

Circle the damaged part(s).

PART NUMBER	PART
19185	Seatback
19425	Floor
19850	Seat Cushion
19915	Bench Backrest
19920	Bench Backrest Top
19925	Shelf Top, Left
19930	Shelf Top, Right
19935	Seat Backrest
19940	Seat Backrest Top
20030	Floor Frame, Front
20035	GFCI cord

Describe the damage.

Original Pod

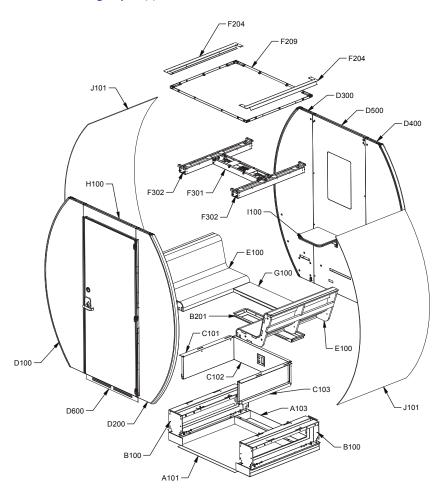


Original Pod Parts


PART NUMBER	PART
A101	Middle Floor Pan
A103	Back Floor Pan
B100	Chassis
B201	Bench Support
C101	Left Beauty Panel
C102	Middle Beauty Panel
C103	Right Beauty Panel
D100	Front Left Wall Panel
D200	Front Right Wall Panel
D300	Back Left Wall Panel
D400	Back Right Wall Panel
D500	Back Middle Wall Panel

PART NUMBER	PART
D600	Door
E100	Bench
F204	Graphic Cap
F301	Middle Roof Pan
F302	Side Roof Pan
F209	Perf Pan
F210	Enhanced Privacy Panel
G100	Middle Bench
H100	Header
1100	Folding Shelf
J101	Graphics Panel

Circle the damaged part(s).



Describe the damage.



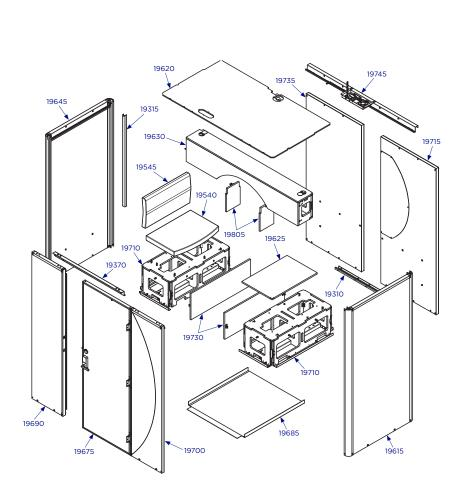



Flex Pod Parts

PART NUMBER	PART
19310	Panel Rail, Bottom Wall
19315	Wire Cover
19370	Header Rail
19540	Seat Base
19545	Seat Back
19615	Wall Panel, Right
19620	Roof
19625	Seat
19630	Shelf
19645	Wall Panel, Left

PART NUMBER	PART
19675	Door
19685	Floor
19690	Wall Panel, Front Left
19700	Wall Panel, Front Right
19710	Chassis
19715	Wall Panel, Back Right
19730	Beauty Panel
19735	Wall Panel, Back Left
19745	Rail, Top Wall Panel
19805	Cover, Shelf Support

Circle the damaged part(s).





Solo + Solo Base Pods

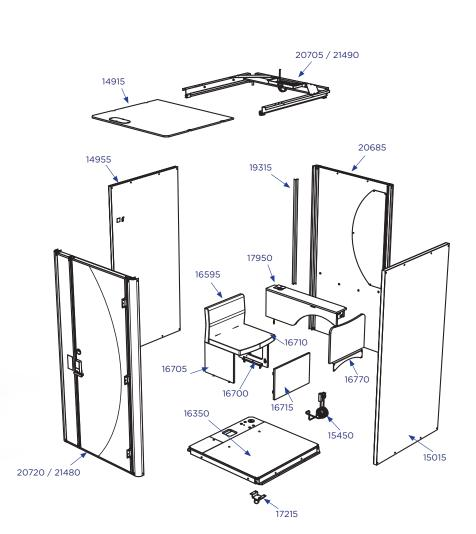


Solo Pod Parts

PART NUMBER	PART
14915	Roof Panel
14955	Left Wall Panel
20685	Back Wall Panel
15015	Right Wall Panel
15450	GFCI Plug
16350	Base
20705 (Solo Base)	Roof Frame
21490 (Solo)	ROOI Frame
16595	Seat Back
17950	Shelf

PART NUMBER	PART
16700	Seat Frame Right Side
16705	Seat Frame Left Side
16710	Seat Base
16715	Seat Frame Front
16765	Light Fixture
16770	Laptop Desk
19315	Wire Cover
17215	Caster Wheels
20720 (Solo Base)	- Door
21480	

Circle the damaged part(s).



Describe the damage.

